# Definitions of $\psi$ -Functions Available in Robustbase

#### Manuel Koller and Martin Mächler

September 25, 2024

### Contents

	Monotone $\psi$ -Functions				
	1.1	Huber	3		
_		lescenders	:		
	2.1	Bisquare	2		
	2.2	Hampel	ļ		
	2.3	GGW	(		
	2.4	LQQ			
	2.5	Optimal	8		
	2.6	Welsh	9		

# Preamble

Unless otherwise stated, the following definitions of functions are given by Maronna et al. (2006, p. 31), however our definitions differ sometimes slightly from theirs, as we prefer a different way of *standardizing* the functions. To avoid confusion, we first define  $\psi$ - and  $\rho$ -functions.

**Definition 1** A  $\psi$ -function is a piecewise continuous function  $\psi : \mathbb{R} \to \mathbb{R}$  such that

- 1.  $\psi$  is odd, i.e.,  $\psi(-x) = -\psi(x) \forall x$ ,
- 2.  $\psi(x) \ge 0$  for  $x \ge 0$ , and  $\psi(x) > 0$  for  $0 < x < x_r := \sup\{\tilde{x} : \psi(\tilde{x}) > 0\}$   $(x_r > 0, possibly x_r = \infty).$
- 3\* Its slope is 1 at 0, i.e.,  $\psi'(0) = 1$ .

Note that '3<sup>\*</sup>' is not strictly required mathematically, but we use it for standardization in those cases where  $\psi$  is continuous at 0. Then, it also follows (from 1.) that  $\psi(0) = 0$ , and we require  $\psi(0) = 0$  also for the case where  $\psi$  is discontinuous in 0, as it is, e.g., for the M-estimator defining the median.

**Definition 2** A  $\rho$ -function can be represented by the following integral of a  $\psi$ -function,

$$\rho(x) = \int_0^x \psi(u) du , \qquad (1)$$

which entails that  $\rho(0) = 0$  and  $\rho$  is an even function.

A  $\psi$ -function is called *redescending* if  $\psi(x) = 0$  for all  $x \ge x_r$  for  $x_r < \infty$ , and  $x_r$  is often called *rejection point*. Corresponding to a redescending  $\psi$ -function, we define the function  $\tilde{\rho}$ , a version of  $\rho$  standardized such as to attain maximum value one. Formally,

$$\tilde{\rho}(x) = \rho(x)/\rho(\infty). \tag{2}$$

Note that  $\rho(\infty) = \rho(x_r) \equiv \rho(x) \forall |x| \ge x_r$ .  $\tilde{\rho}$  is a  $\rho$ -function as defined in Maronna et al. (2006) and has been called  $\chi$  function in other contexts. For example, in package robustbase, Mchi(x, \*) computes  $\tilde{\rho}(x)$ , whereas Mpsi(x, \*, deriv=-1) ("(-1)-st derivative" is the primitive or antiderivative) computes  $\rho(x)$ , both according to the above definitions.

Note: An alternative slightly more general definition of *redescending* would only require  $\rho(\infty) := \lim_{x\to\infty} \rho(x)$  to be finite. E.g., "Welsh" does not have a finite rejection point, but does have bounded  $\rho$ , and hence well defined  $\rho(\infty)$ , and we can use it in lmrob().<sup>1</sup>

Weakly redescending  $\psi$  functions. Note that the above definition does require a finite rejection point  $x_r$ . Consequently, e.g., the score function s(x) = -f'(x)/f(x) for the Cauchy  $(=t_1)$  distribution, which is  $s(x) = 2x/(1+x^2)$  and hence non-monotone and "re descends" to 0 for  $x \to \pm \infty$ , and  $\psi_C(x) := s(x)/2$  also fulfills  $\psi_C'(0) = 1$ , but it has  $x_r = \infty$  and hence  $\psi_C()$  is not a redescending  $\psi$ -function in our sense. As they appear e.g. in the MLE for  $t_{\nu}$ , we call  $\psi$ -functions fulfulling  $\lim_{x\to\infty} \psi(x) = 0$  weakly redescending. Note that they'd naturally fall into two sub categories, namely the one with a finite  $\rho$ -limit, i.e.  $\rho(\infty) := \lim_{x\to\infty} \rho(x)$ , and those, as e.g., the  $t_{\nu}$  score functions above, for which  $\rho(x)$  is unbounded even though  $\rho' = \psi$  tends to zero.

### 1 Monotone $\psi$ -Functions

Montone  $\psi$ -functions lead to convex  $\rho$ -functions such that the corresponding M-estimators are defined uniquely.

Historically, the "Huber function" has been the first  $\psi$ -function, proposed by Peter Huber in Huber (1964).

<sup>&</sup>lt;sup>1</sup>E-mail Oct. 18, 2014 to Manuel and Werner, proposing to change the definition of "redescending".

#### 1.1 Huber

The family of Huber functions is defined as,

$$\rho_k(x) = \begin{cases} \frac{1}{2}x^2 & \text{if } |x| \le k \\ k(|x| - \frac{k}{2}) & \text{if } |x| > k \end{cases}, \\
\psi_k(x) = \begin{cases} x & \text{if } |x| \le k \\ k \operatorname{sign}(x) & \text{if } |x| > k \end{cases}.$$

The constant k for 95% efficiency of the regression estimator is 1.345.

> plot(huberPsi, x., ylim=c(-1.4, 5), leg.loc="topright", main=FALSE)

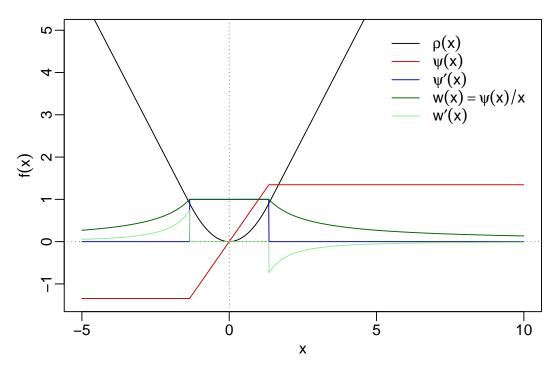


Figure 1: Huber family of functions using tuning parameter k = 1.345.

## 2 Redescenders

For the MM-estimators and their generalizations available via lmrob() (and for some methods of nlrob()), the  $\psi$ -functions are all redescending, i.e., with finite "rejection point"  $x_r = \sup\{t; \psi(t) > 0\} < \infty$ . From lmrob, the psi functions are available via lmrob.control, or more directly, .Mpsi.tuning.defaults,

```
> names(.Mpsi.tuning.defaults)
[1] "huber" "bisquare" "welsh" "ggw" "lqq"
[6] "optimal" "hampel"
```

and their  $\psi$ ,  $\rho$ ,  $\psi'$ , and weight function  $w(x) := \psi(x)/x$ , are all computed efficiently via C code, and are defined and visualized in the following subsections.

#### 2.1 Bisquare

Tukey's bisquare (aka "biweight") family of functions is defined as,

$$\tilde{\rho}_k(x) = \begin{cases} 1 - (1 - (x/k)^2)^3 & \text{if } |x| \le k \\ 1 & \text{if } |x| > k \end{cases}$$

with derivative  $\tilde{\rho}'_k(x) = 6\psi_k(x)/k^2$  where,

$$\psi_k(x) = x \left(1 - \left(\frac{x}{k}\right)^2\right)^2 \cdot I_{\{|x| \le k\}} .$$

The constant k for 95% efficiency of the regression estimator is 4.685 and the constant for a breakdown point of 0.5 of the S-estimator is 1.548. Note that the *exact* default tuning constants for M- and MM- estimation in robustbase are available via .Mpsi.tuning.default() and .Mchi.tuning.default(), respectively, e.g., here,

```
> print(c(k.M = .Mpsi.tuning.default("bisquare"),
+ k.S = .Mchi.tuning.default("bisquare")), digits = 10)
k.M k.S
4.685061 1.547640
```

and that the p.psiFun(.) utility is available via

```
> source(system.file("xtraR/plot-psiFun.R", package = "robustbase", mustWork=TRUE))
```

```
> p.psiFun(x., "biweight", par = 4.685)
```

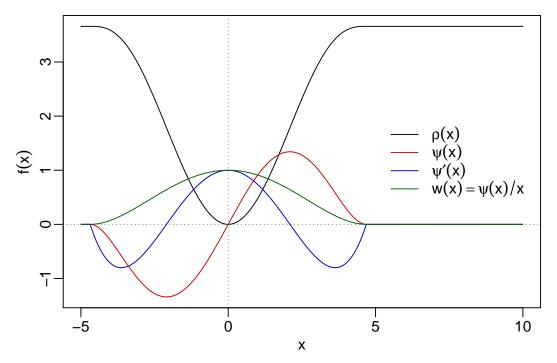


Figure 2: Bisquare family functions using tuning parameter k = 4.685.

#### Hampel 2.2

The Hampel family of functions (Hampel et al., 1986) is defined as,

$$\tilde{\rho}_{a,b,r}(x) = \begin{cases} \frac{1}{2}x^2/C & |x| \le a \\ \left(\frac{1}{2}a^2 + a(|x| - a)\right)/C & a < |x| \le b \\ \frac{a}{2}\left(2b - a + (|x| - b)\left(1 + \frac{r - |x|}{r - b}\right)\right)/C & b < |x| \le r \\ 1 & r < |x| \end{cases}$$
$$\psi_{a,b,r}(x) = \begin{cases} x & |x| \le a \\ a \operatorname{sign}(x) & a < |x| \le b \\ a \operatorname{sign}(x) \frac{r - |x|}{r - b} & b < |x| \le r \\ 0 & r < |x| \end{cases}$$

where  $C := \rho(\infty) = \rho(r) = \frac{a}{2} (2b - a + (r - b)) = \frac{a}{2}(b - a + r)$ . As per our standardization,  $\psi$  has slope 1 in the center. The slope of the redescending part  $(x \in [b,r])$  is -a/(r-b). If it is set to  $-\frac{1}{2}$ , as recommended sometimes, one has

$$r = 2a + b \; .$$

Here however, we restrict ourselves to a = 1.5k, b = 3.5k, and r = 8k, hence a redescending slope of  $-\frac{1}{3}$ , and vary k to get the desired efficiency or breakdown point.

The constant k for 95% efficiency of the regression estimator is 0.902 (0.9016085, to be exact) and the one for a breakdown point of 0.5 of the S-estimator is 0.212 (i.e., 0.2119163).

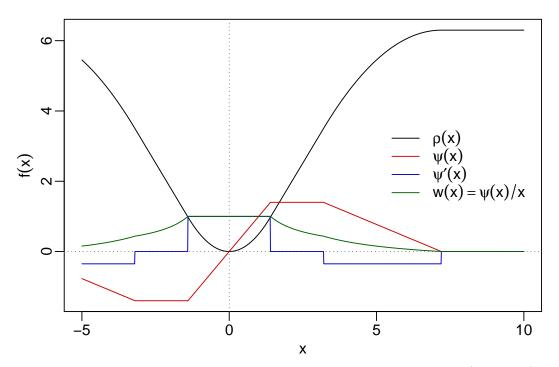


Figure 3: Hampel family of functions using tuning parameters  $0.902 \cdot (1.5, 3.5, 8)$ .

#### 2.3 GGW

The Generalized Gauss-Weight function, or ggw for short, is a generalization of the Welsh  $\psi$ -function (subsection 2.6). In Koller and Stahel (2011) it is defined as,

$$\psi_{a,b,c}(x) = \begin{cases} x & |x| \le c \\ \exp\left(-\frac{1}{2}\frac{(|x|-c)^b}{a}\right)x & |x| > c \end{cases}$$

Our constants, fixing b = 1.5, and minimial slope at  $-\frac{1}{2}$ , for 95% efficiency of the regression estimator are a = 1.387, b = 1.5 and c = 1.063, and those for a breakdown point of 0.5 of the S-estimator are a = 0.204, b = 1.5 and c = 0.296:

```
> cT <- rbind(cc1 = .psi.ggw.findc(ms = -0.5, b = 1.5, eff = 0.95 ),
+ cc2 = .psi.ggw.findc(ms = -0.5, b = 1.5, bp = 0.50)); cT
```

[,1] [,2] [,3] [,4] [,5] cc1 0 1.3863620 1.5 1.0628199 4.7773893 cc2 0 0.2036739 1.5 0.2959131 0.3703396

Note that above, cc\*[1]=0,  $cc*[5]=\rho(\infty)$ , and cc\*[2:4]=(a,b,c). To get this from (a,b,c), you could use

```
> ipsi.ggw <- .psi2ipsi("GGW") # = 5
> ccc <- c(0, cT[1, 2:4], 1)
> integrate(.Mpsi, 0, Inf, ccc=ccc, ipsi=ipsi.ggw)$value # = rho(Inf)
```

[1] 4.777389

> p.psiFun(x., "GGW", par = c(-.5, 1, .95, NA))

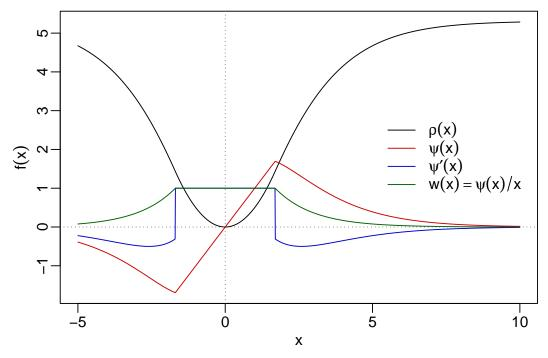


Figure 4: GGW family of functions using tuning parameters a = 1.387, b = 1.5 and c = 1.063.

### 2.4 LQQ

The "linear quadratic quadratic"  $\psi$ -function, or lqq for short, was proposed by Koller and Stahel (2011). It is defined as,

$$\psi_{b,c,s}(x) = \begin{cases} x & |x| \le c \\ \operatorname{sign}(x) \left( |x| - \frac{s}{2b} \left( |x| - c \right)^2 \right) & c < |x| \le b + c \\ \operatorname{sign}(x) \left( c + b - \frac{bs}{2} + \frac{s-1}{a} \left( \frac{1}{2} \tilde{x}^2 - a \tilde{x} \right) \right) & b + c < |x| \le a + b + c \\ 0 & \text{otherwise,} \end{cases}$$

where

$$\tilde{x} := |x| - b - c \text{ and } a := (2c + 2b - bs)/(s - 1).$$
(3)

The parameter c determines the width of the central identity part. The sharpness of the bend is adjusted by b while the maximal rate of descent is controlled by s ( $s = 1 - \min_x \psi'(x) > 1$ ). From (3), the length a of the final descent to 0 is a function of b, c and s.

```
> cT <- rbind(cc1 = .psi.lqq.findc(ms= -0.5, b.c = 1.5, eff=0.95, bp=NA ),
+ cc2 = .psi.lqq.findc(ms= -0.5, b.c = 1.5, eff=NA , bp=0.50))
> colnames(cT) <- c("b", "c", "s"); cT</pre>
```

```
b c s
cc1 1.4734061 0.9822707 1.5
cc2 0.4015457 0.2676971 1.5
```

If the minimal slope is set to  $-\frac{1}{2}$ , i.e., s = 1.5, and b/c = 3/2 = 1.5, the constants for 95% efficiency of the regression estimator are b = 1.473, c = 0.982 and s = 1.5, and those for a breakdown point of 0.5 of the S-estimator are b = 0.402, c = 0.268 and s = 1.5.

> p.psiFun(x., "LQQ", par = c(-.5,1.5,.95,NA))

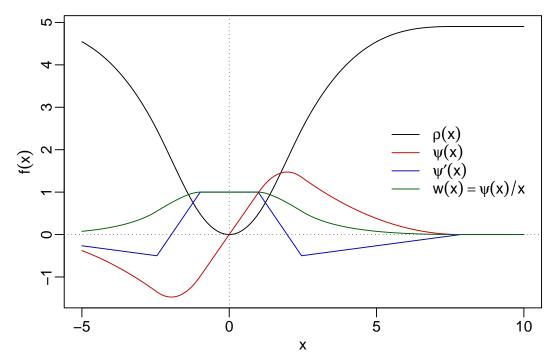


Figure 5: LQQ family of functions using tuning parameters b = 1.473, c = 0.982 and s = 1.5.

### 2.5 Optimal

The optimal  $\psi$  function as given by Maronna et al. (2006, Section 5.9.1),

$$\psi_c(x) = \operatorname{sign}(x) \left( -\frac{\varphi'(|x|) + c}{\varphi(|x|)} \right)_+ ,$$

where  $\varphi$  is the standard normal density, c is a constant and  $t_+ := \max(t, 0)$  denotes the positive part of t.

Note that the **robustbase** implementation uses rational approximations originating from the **robust** package's implementation. That approximation also avoids an anomaly for small x and has a very different meaning of c.

The constant for 95% efficiency of the regression estimator is 1.060 and the constant for a breakdown point of 0.5 of the S-estimator is 0.405.

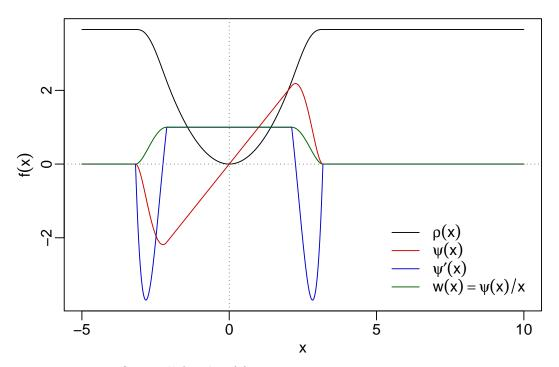


Figure 6: 'Optimal' family of functions using tuning parameter c = 1.06.

#### 2.6 Welsh

The Welsh  $\psi$  function is defined as,

$$\tilde{\rho}_k(x) = 1 - \exp(-(x/k)^2/2) \psi_k(x) = k^2 \tilde{\rho}'_k(x) = x \exp(-(x/k)^2/2) \psi'_k(x) = (1 - (x/k)^2) \exp(-(x/k)^2/2)$$

The constant k for 95% efficiency of the regression estimator is 2.11 and the constant for a breakdown point of 0.5 of the S-estimator is 0.577.

Note that GGW (subsection 2.3) is a 3-parameter generalization of Welsh, matching for b = 2, c = 0, and  $a = k^2$  (see R code there):

> ccc <-  $c(0, a = 2.11^2, b = 2, c = 0, 1)$ 

```
[1] 4.4521
```

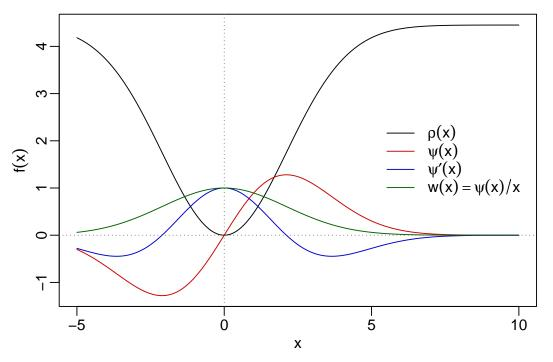


Figure 7: Welsh family of functions using tuning parameter k = 2.11.

# References

- Hampel, F., E. Ronchetti, P. Rousseeuw, and W. Stahel (1986). Robust Statistics: The Approach Based on Influence Functions. N.Y.: Wiley.
- Huber, P. J. (1964). Robust estimation of a location parameter. Ann. Math. Statist. 35, 73-101.
- Koller, M. and W. A. Stahel (2011). Sharpening wald-type inference in robust regression for small samples. *Computational Statistics & Data Analysis* 55(8), 2504–2515.
- Maronna, R. A., R. D. Martin, and V. J. Yohai (2006). *Robust Statistics, Theory and Methods.* Wiley Series in Probility and Statistics. John Wiley & Sons, Ltd.